>SUMO SERIES

QUAD DRIVE **SPANNERS**

Spanners and sockets housed in EVA foam

DUAL GAS STRUT

LID STAYS

TAKE A VIRTUAL TOUR **OF THIS KIT**

SCAN OR CLICK ME



This tool kit is available with a 7 drawer roller cabinet. Turn to the next page.

DRAWER SLIDES

HEAVY DUTY FULL EXTENSION DRAWERS

HEAVY DUTY



AVAILABLE IN 3 COLOUR OPTIONS





445mm



SP50170 PICTURED







841mm



SUMO SERIES TOOL KIT - METRIC & SAE

SUMO SERIES TOOL KIT METRIC & SAE 409 PIECE

7 DRAWER SUMO SERIES TOOL BOX 841w x 445D x 462H (mm)

- 30% wider storage capacity
- Dual gas strut lid stays
- Heavy duty 28 ball bearing drawer slides
- Full drawer extension capability
- Double powder coating resists scratching Drawer load weight: 40Kg

DRAWER DIMENSIONS

- 3x Drawers: 225w x 405d x 48h • 2x Drawers: 740w x 405d x 48h
- 2x Drawers: 740w x 405d x 74h

AVAILABLE IN 3 COLOURS

SP50171

BLACK/BLACK HANDLES BLACK/BLUE DRAWERS BLACK/GREEN DRAWERS

OUAD DRIVE SPANNERS

SP Tools patented QUAD DRIVE open end offers 4 times the gripping power of a standard ROE spanner by wrapping around the fastener and maximising the contact on the flat sides of the fastener head. not the points



FLAT DRIVE RING END

SP Tools RING END spanners feature flat drive ring ends, making them the perfect spanner for getting to and loosening those tricky, hard to reach often worn fasteners by increasing the contact area with the nut or

FLAT DRIVE TECHNOLOGY

Perfectly flat spanner head surfaces allow for maximum contact between the spanner and the bolt or nut, maximising grip and enhancing applied torque



SPANNER HEAD

CONTENTS

1/4"DR 12PT SOCKETS & ACCESSORIES

- · 12pt 4, 5, 6, 7, 8, 9, 10, 11, 12 & 13mm · 12pt 3/16, 7/32, 1/4, 9/32, 5/16, 11/32, 3/8, 7/16 & 1/2"

- 3/8"DR 12PT SOCKETS & ACCESSORIES

 12pt 6, 7, 8, 9, 10, 11, 12, 13, 14, 15, 16, 17, 18, 19, 20, 21 & 22mm

 12pt 1/4, 5/16, 3/8, 7/16, 1/2, 9/16, 5/8, 11/16, 3/4, 13/16 & 7/8"

 12pt Deep 10, 11, 12, 13, 14, 15, 16, 17, 18 & 19mm

 12pt Deep 5/16, 3/8, 7/16, 1/2, 9/16, 5/8, 11/16 & 3/4"

- Spark Plug Sockets 5/8 & 13/16"
 45T Ratchet, Flex Handle & Universal Joint
 Extension Bars 75 & 150mm
- Adaptors 3/8Fx1/4M & 3/8Fx1/2M

1/2"DR 12PT SOCKETS & ACCESSORIES

- 72 bit 17 13 oct 17 13 14, 15, 16, 17, 18, 19, 20, 21, 22, 23, 24, 26, 27, 30 & 32mm 12pt 3/8, 7/16, 1/2, 9/16, 5/8, 11/16, 3/4, 13/16, 7/8, 15/16, 1,
- 1-1/16, 1-1/8, 1-3/16 & 1-1/4" Spark Plug Sockets 5/8 & 13/16"
- 45T Ratchet, Flex Handle & Universal Joint
- Extension Bars 75, 125 & 150mm Adaptor 1/2Fx3/8M

- Quad Drive Combination Spanners 6, 7, 8, 9, 10, 11, 12, 13, 14, 15,
- 16, 17, 18, 19, 20, 21, 22, 23, 24, 25 & 26mm Quad Drive Combination Spanners 1/4, 5/16, 3/8, 7/16, 1/2, 9/16, 5/8, 11/16, 3/4, 13/16, 7/8, 15/16 & 1"

- Screwdrivers 3.0x75, 5.5x100, 6.5x38, 6.5x100, 6.5x150 & 8.0x150mm
- Screwdrivers #0x75, #1x75, #2x38, #2x100, #2x150 & #3x150mm
- Screwdrivers T8, T10, T15, T20, T25, T27, T30 & T40
 Precision Screwdrivers 2.0x50, 2.5x50, 3.0x50, #0x50, #00x50 &
- Technicians Bit set 71pc

- lechnicians Bit set /1pc
 Ratchet Driver Bit Set 31pc
 Impact Screwdriver Set 13pc
 Hex Keys 1.5, 2, 2.5, 3, 4, 5, 6, 8 & 10mm
 Hex Keys 1/16, 5/64, 3/32, 1/8, 5/32, 3/16, 1/4, 5/16 & 3/8"
 Torx Keys T10, T15, T20, T25, T27, T30, T40, T45 & T50

- Hex Keys Stubby 1.5, 2, 2.5, 3, 4, 5, 6, 8 & 10mm

 Hex Keys Stubby 1/16, 5/64, 3/32, 1/8, 5/32, 3/16, 1/4, 5/16 & 3/8'

 Torx Keys Stubby T10, T15, T20, T25, T27, T30, T40, T45 & T50
- Pliers Combination, Long Nose, Multigrip (x3) & Locking
 Circlip Pliers Set 4pc
- Cutters Diagonal 2pc
- Adjustable Wrenches 3pc Hammers Ball Pein 16oz & 24oz, Dead Blow, Soft/Hard Head 40m
- Pin Punch & Chisel Set 10pc
- Gasket Scraper Set 3pc Screw Extractor Set 5pc
- Thread Files 2pc
- Electrical Digital Multimete Circuit Tester
- Pick Set 4pc Tweezers Set 4pc
- Wire Brush Set 3pc
- Magnetic Pick-up Tool
 Inspection Mirror
- Tape Measure
- Hacksaw
- Sumo Series Tool Box 7 Drawer

HEAVY DUTY RATCHETS

- Strengthened ratchet gear teeth to sustain maximum applied torque
- Reversible ratchet head Quick socket release mechanism
- Manufactured from high grade
- Chrome Vanadium Steel (Cr-V)

HEAVY DUTY SOCKETS

 Twin knurling on sockets allows for improved grip, especially useful in oily/greasy conditions



CONTENTS GUIDE























> LATEST COLOUR OPTIONS

Head over to the SP Tools website for LIMITED EDITION colour options.



SUMO SERIES TOOL KIT - METRIC & SAE

SUMO SERIES TOOL KIT METRIC & SAE 417 PIECE

AVAILABLE IN 6 OPTIONS

BLACK/BLACK STANDARD KIT FOAMED KIT BLACK/BLACK BLACK/BLUE STANDARD KIT BLACK/BLUE FOAMED KIT BLACK/GREEN STANDARD KIT BLACK/GREEN FOAMED KIT

& ROLLER CABINET COMBO 853w x 460d x 1400h

14 DRAWER SUMO SERIES TOOL BOX

FEATURES

- 30% wider storage capacity
- Dual gas strut lid stays Robust wall construction
- Heavy duty 28 ball bearing drawer slides.
- Full drawer extension capability
- Double powder coating resists scratching Heavy duty castors - 2x lockable swivel Standard drawer load weight: 40Kg

7 Drawer Sumo Series Tool Box 841w x 445d x 462h (mm)

• 3x Drawers: 225w x 405d x 48h

DIMENSIONS

Drawer Dimensions:

- 2x Drawers: 740w x 405d x 48h
- 2x Drawers: 740w x 405d x 74h 7 Drawer Sumo Series Roller Cabinet
- 453w x 460d x 944h (mm) **Drawer Dimensions:**
- 6x Drawers: 740w x 405d x 74h • 1x Drawer: 740w x 405d x 150h

Foamed kit versions contain additional EVA foam trays to shadow your tools and keep your tool kit organised

CONTENTS

SP50175

SP50176

SP50176X

SP50177

SP50177X

SP50175X

1/4"DR 12PT SOCKETS & ACCESSORIES

- 12pt 4, 5, 6, 7, 8, 9, 10, 11, 12 & 13mm 12pt 3/16, 7/32, 1/4, 9/32, 5/16, 11/32, 3/8, 7/16 & 1/2"
- 45T Ratchet, Flex Handle & Universal Joi
 Extension Bars 50 & 150mm

- 3/8"DR 12PT SOCKETS & ACCESSORIES

 12pt 6, 7, 8, 9, 10, 11, 12, 13, 14, 15, 16, 17, 18, 19, 20, 21 & 22mm

 12pt 1/4, 5/16, 3/8, 7/16, 1/2, 9/16, 5/8, 11/16, 3/4, 13/16 & 7/8"

 12pt Deep 10, 11, 12, 13, 14, 15, 16, 17, 18 & 19mm

 12pt Deep 5/16, 3/8, 7/16, 1/2, 9/16, 5/8, 11/16 & 3/4"

 Spark Plug Sockets 5/8 & 13/16"

 45T Ratchet, Flex Handle & Universal Joint

 Extension Bars 75 & 150mm

 Adoptor 2/85/1/JM 8, 2/85/1/JM

- Adaptors 3/8Fx1/4M & 3/8Fx1/2M

1/2"DR 12PT SOCKETS & ACCESSORIES

- 12pt 10, 11, 12, 13, 14, 15, 16, 17, 18, 19, 20, 21, 22, 23, 24, 26, 27, 30 & 32mm 12pt 3/8, 7/16, 1/2, 9/16, 5/8, 11/16, 3/4, 13/16, 7/8, 15/16, 1, 1-1/16, 1-1/8, 1-3/16 & 1-1/4"
- Spark Plug Sockets 5/8 & 13/16"
 45T Ratchet, Flex Handle & Universal Joint
 Extension Bars 75, 125 & 150mm
- Adaptor 1/2Fx3/8M

SPANNERS

- Quad Drive Combination Spanners 6, 7, 8, 9, 10, 11, 12, 13, 14, 15, 16, 17, 18, 19, 20, 21, 22, 23, 24, 25 & 26mm
- ation Spanners 1/4, 5/16, 3/8, 7/16, 1/2, 9/16, 5/8, 11/16, 3/4, 13/16, 7/8, 15/16 & 1"

- Screwdrivers 3.0x75, 5.5x100, 6.5x38.
- Screwdrivers 3.0x73, 3.3x100, 0.3x2
 6.5x100, 6.5x150 & 8.0x150mm
 Screwdrivers #0x75, #1x75, #2x38, #2x100, #2x150 & #3x150mm
- Screwdrivers T8, T10, T15, T20, T25, T27, T30 & T40
- Precision Screwdrivers 2.0x50, 2.5x50.
- 3.0x50, #0x50, #00x50 & #000x50mm

 Technicians Bit set 71pc
- Ratchet Driver Bit Set 31pc Impact Screwdriver Set 13pc Hex Keys 1.5, 2, 2.5, 3, 4, 5, 6, 8 & 10mm
- Hex Keys 1/16, 5/64, 3/32, 1/8, 5/32, 3/16, 1/4, 5/16 & 3/8"
 Torx Keys 170, T15, T20, T25, T27, T30,
- T40, T45 & T50
- Hex Keys Stubby 1.5, 2, 2.5, 3, 4, 5, 6, 8 & 10mm
- Hex Keys Stubby 1/16, 5/64, 3/32, 1/8, 5/32, 3/16, 1/4, 5/16 & 3/8"
- Torx Keys Stubby T10, T15, T20, T25,
- T27, T30, T40, T45 & T50
 Pliers Combination, Long Nose,
- Multigrip (x3) & Locking

- · Circlip Pliers Set 4pc
- Cutters Diagonal 2pc
 Adjustable Wrenches 3pc
 Hammers Ball Pein 16oz & 24oz, Dead
- Blow, Soft/Hard Head 40mm Pin Punch & Chisel Set 10pc
- Pry Bar Set Go-Through 4pc
 Gasket Scraper Set 3pc
 Screw Extractor Set 5pc
- Thread Files 2pc
 Electrical Digital Multimeter
- Circuit Tester Pick Set - 4pc
- Tweezers Set 4pc Wire Brush Set - 3pc
- Magnetic Pick-up ToolInspection Mirror
- Tape Measure
- Hacksaw
- Knife
- Drawer Organiser Trays 3pc
 Sumo Series Tool Box 7 Drawer
 Sumo Series Roller Cabinet 7 Drawer

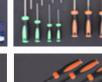
CONTENTS GUIDE















► LATEST COLOUR OPTIONS Head over to the SP Tools website for LIMITED EDITION colour options.

WWW.SPTOOLS.COM

*Images are for illustration purposes only, contents may vary

SP50175X PICTURED

FULL DRAWER

SUMO **SERIES**



Built-in power board with 4 individually witched power outlet and 4 USB ports.

QUAD DRIVE SPANNERS



Drawer locking system ensures drawers stay closed and secure

TOOL STORAGE

Spanners and sockets housed in EVA foam organiser trays

LARGE HUTCH COMPARTMENT

Ideal for Power Tools

DUAL GAS STRUT LID STAYS

STEEL PEGBOARD REAR WALL

Quick access to frequently used tools

ANTI-SLIP MATTING

HEAVY DUTY FULL EXTENSION DRAWERS

HEAVY DUTY **DRAWER SLIDES**

DEEP FULL LENGTH DRAWER

EXTRA DEEP **BOTTOM DRAWERS**

HEAVY DUTY CASTORS






DRAWER LOAD











TAKE A VIRTUAL TOUR



1066mm



480mm

SUMO SERIES POWER HUTCH TOOL KIT - METRIC & SAE

SUMO SERIES POWER HUTCH TOOL KIT METRIC & SAE 300 PIECE

18 DRAWER SUMO SERIES POWER HUTCH TOOL BOX & ROLLER CABINET Сомво

1066w x 480d x 1610h (mm)

FEATURES

- Built in surge protected power-board with 4 power outlets and 4 USB ports, ideal for power tools, chargers, etc
- Steel pegboard rear wall to organise frequently used tools • SP Cliklok on all drawers ensures drawers
- stay closed and secure Anti-slip matting in Hutch
- Heavy duty 28 ball bearing drawer slides
- Dual gas strut lid stays Robust wall construction
- Full drawer extension capability
- . Double powder coating resists scratching
- Top drawer load weight (Roll Cab): 80Kg
- Standard drawer load weight: 40Kg Bottom drawers load weight: 80Kg

DIMENSIONS

- 5 Drawer Sumo Series Tool Box 1051w x 471d x 557h (mm) **Drawer Dimensions:**
- 3x Drawers: 570w x 405d x 54h • 1x Drawer: 315w x 405d x 54h
- 1x Drawer: 315w x 405d x 112h
- 13 Drawer Sumo Series Roller Cabine 1066w x 480d x 1069h (mm) Drawer Dimensions:
- 1x Drawer: 935w x 405d x 130h
- 5x Drawers: 570w x 405d x 54h
- 1x Drawer: 570w x 405d x 112h • 1x Drawer: 570w x 405d x 200h
- 3x Drawers: 315w x 405d x 54h
- 1x Drawer: 315w x 405d x 112h • 1x Drawer: 315w x 405d x 315h

AVAILABLE IN 2 OPTIONS

SP50551 SP50551X STANDARD KIT FOAMED KIT

Foamed kit version contains additional EVA foam trays to shadow your tools

BUILT-IN POWER BOARD

Includes 4 outlets and 4 USB Ports



CONTENTS

- 1/4"DR SOCKETS & ACCESSORIES

 12pt 4, 5, 6, 7, 8, 9, 10, 11, 12, 13 & 14mm

 12pt 3/16, 7/32, 1/4, 9/32, 5/16, 11/32, 3/8, 7/16 & 1/2"
- Wobble Extension Bars 50 & 150mm

- 3/8"DR SOCKETS & ACCESSORIES

 12pt 8, 10, 11, 12, 13, 14, 15, 16, 17, 18 & 19mm

 12pt 5/16, 3/8, 7/16, 1/2, 9/16, 5/8, 11/16 & 3/4"

 Spark Plug Sockets 5/8 & 13/16"

 45T Ratchet & Flex Handle
- Wohble Extension Bars 75 & 150mn
- Adaptors 3/8Fx1/4M & 3/8Fx1/2M

1/2"DR SOCKETS & ACCESSORIES

- 12pt 1/2, 9/16, 5/8, 11/16, 3/4, 13/16, 7/8, 15/16, 1, 1-1/16, 1-1/8 &
- 45T Ratchet & Flex Handle
- Wobble Extension Bars 125 & 250mm
- Adaptor 1/2Fx3/8M

SPANNERS

- Quad Drive Combination Spanners 6, 7, 8, 9, 10, 11, 12, 13, 14, 15, 16, 17, 18 & 19mm
- Ouad Drive Combination Spanners 1/4, 5/16, 3/8, 7/16, 1/2, 9/16, 5/8, 11/16, 3/4, 13/16 & 7/8"

- Screwdrivers 3.0x75, 5.5x100, 6.5x38, 6.5x100, 6.5x150 & 8.0x150m
 Screwdrivers #0x75, #1x75, #2x38, #2x100, #2x150 & #3x150mm
- Precision Screwdrivers 2.0x50, 2.5x50, 3.0x50, #0x50, #00x50 &
- Technicians Bit set 71pc

- Technicians Bit Set 71pc
 Ratchet Driver Bit Set 31pc
 Hex Keys 1.5, 2, 2.5, 3, 4, 5, 6, 8 & 10mm
 Hex Keys 1/16, 5/64, 3/32, 1/8, 5/32, 3/16, 1/4, 5/16 & 3/8"
 Torx Keys T10, T15, T20, T25, T27, T30, T40, T45 & T50
 Pliers Combination, Long Nose, Multigrip & Locking
- Circlip Pliers Set 4pc
- Cutters Diagonal
 Adjustable Wrenches 2pc
- Hammers Ball Pein 16oz & 24oz. Soft/Hard Head 40mm
- Pin Punch & Chisel Set 10pc
 Pry Bar Set Go-Through 4pc
- Pick Set 4pc
- Tape Measure
- Hacksaw
- Knife
- Drawer Organiser Trays 6pc
 Sumo Hutch Tool Box 5 Drawer
- Sumo Roller Cabinet 13 Drawer

QUAD DRIVE SPANNERS

SP Tools patented QUAD DRIVE open end offers 4 times the gripping power of a standard ROE spanner by wrapping around the fastener and maximising the contact on the flat sides of the fastener head, not the points



FLAT DRIVE RING END

SP Tools RING END spanners feature flat drive ring ends, making them the perfect spanner for getting to and loosening those tricky, hard to reach, often worn fasteners by increasing the contact area with the nut or bolt head



FLAT DRIVE TECHNOLOGY

Perfectly flat spanner head surfaces allow for maximum contact between the spanner and the bolt or nut, maximising grip and enhancing applied torque SPANNER HEAD CONTACT ARE





CONTENTS GUIDE



77777777777797999**9**9













> LATEST COLOUR OPTIONS

Head over to the SP Tools website for LIMITED EDITION colour options.

WWW.SPTOOLS.COM

*Images are for illustration purposes only, contents may vary

SP50551 PICTURED

SUMO **SERIES**



Built-in power board with 4 individually switched power outlet and 4 USB ports.

QUAD DRIVE SPANNERS



Drawer locking system ensures drawers stay closed and secure

TOOL STORAGE

Spanners and sockets housed in EVA foam organiser trays

LARGE HUTCH COMPARTMENT

Ideal for Power Tools

DUAL GAS STRUT LID STAYS

STEEL PEGBOARD **REAR WALL**

Quick access to frequently used tools

ANTI-SLIP MATTING

HEAVY DUTY FULL EXTENSION DRAWERS

HEAVY DUTY DRAWER SLIDES

DEEP FULL LENGTH DRAWER

EXTRA DEEP **BOTTOM DRAWERS**

HEAVY DUTY CASTORS 2x Swivel & Lockable





DRAWER LOAD











1066mm



480mm

SUMO SERIES POWER HUTCH TOOL KIT - METRIC & SAE

SUMO SERIES POWER HUTCH TOOL KIT METRIC & SAE 334 PIECE

18 DRAWER SUMO SERIES POWER HUTCH TOOL BOX & ROLLER CABINET Сомво

1066w x 480d x 1610h (mm)

FEATURES

- Built in surge protected power-board with 4 power outlets and 4 USB ports, ideal for power tools, chargers, etc
- · Steel pegboard rear wall to organise frequently used tools
- SP Cliklok on all drawers ensures drawers stay closed and secure
- Anti-slip matting in Hutch Heavy duty 28 ball bearing drawer slides
- Dual gas strut lid stays
- Robust wall construction
- Full drawer extension capability
- Double powder coating resists scratching
- Top drawer load weight (Roll Cab): 80Kg
- Standard drawer load weight: 40Kg Bottom drawers load weight: 80Kg

DIMENSIONS

- 5 Drawer Sumo Series Tool Box 1051w x 471d x 557h (mm) Drawer Dimensions:
- 3x Drawers: 570w x 405d x 54h • 1x Drawer: 315w x 405d x 54h
- 1x Drawer: 315w x 405d x 112h
- 13 Drawer Sumo Series Roller Cabinet 1066w x 480d x 1069h (mm) **Drawer Dimensions:**
- 1x Drawer: 935w x 405d x 130h
- 5x Drawers: 570w x 405d x 54h • 1x Drawer: 570w x 405d x 112h
- 1x Drawer: 570w x 405d x 200h
- 3x Drawers: 315w x 405d x 54h
- 1x Drawer: 315w x 405d x 112h • 1x Drawer: 315w x 405d x 315h
- **AVAILABLE IN 2 OPTIONS**

SP50553 SP50553X STANDARD KIT FOAMED KIT

Foamed kit version contains additional EVA foam trays to shadow your tools

BUILT-IN POWER BOARD

Includes 4 outlets and 4 USB Ports



CONTENTS

1/4"DR SOCKETS & ACCESSORIES

- 12pt 4, 5, 6, 7, 8, 9, 10, 11, 12, 13 & 14mm 12pt 3/16, 7/32, 1/4, 9/32, 5/16, 11/32, 3/8, 7/16 & 1/2" 45T Ratchet & Flex Handle
- Wobble Extension Bars 50 & 150mm

3/8"DR SOCKETS & ACCESSORIES

- 12pt 8, 10, 11, 12, 13, 14, 15, 16, 17, 18 & 19mm 12pt 5/16, 3/8, 7/16, 1/2, 9/16, 5/8, 11/16 & 3/4" 12pt Deep 10, 11, 12, 13, 14, 15, 16, 17, 18 & 19mm
- 12pt Deep 5/16, 3/8, 7/16, 1/2, 9/16, 5/8, 11/16 & 3/4" Spark Plug Sockets 5/8 & 13/16"
- 45T Ratchet & Flex Handle
 Wobble Extension Bars 75 & 150mm
- Adaptors 3/8Fx1/4M & 3/8Fx1/2M
- 1/2"DR SOCKETS & ACCESSORIES • 12pt - 13, 14, 15, 16, 17, 18, 19, 20, 21, 22, 23, 24, 25, 26, 27, 30 & 32mm • 12pt - 1/2, 9/16, 5/8, 11/16, 3/4, 13/16, 7/8, 15/16, 1, 1-1/16, 1-1/8 & 1-1/4"
- 45T Ratchet & Flex Handle
 Wobble Extension Bars 125 & 250mm
 Adaptor 1/2Fx3/8M

- Quad Drive Combination Spanners 6, 7, 8, 9, 10, 11, 12, 13, 14, 15, 16, 17, 18, 20, 21, 22, 23, 24, 25, 26, 27, 30 & 32mm
 Quad Drive Combination Spanners 1/4, 5/16, 3/8, 7/16, 1/2,
- 9/16, 5/8, 11/16, 3/4, 13/16, 7/8, 15/16, 1, 1-1/16, 1-1/8 & 1-1/4"


- Screwdrivers 3.0x75, 5.5x100, 6.5x38, 6.5x100,
- 6.5x150 & 8.0x150r
- Screwdrivers #0x75, #1x75, #2x38, #2x100, #2x150 & #3x150mm
- Precision Screwdrivers 2.0x50, 2.5x50, 3.0x50, #0x50, #0x50 & #00x50 & #00x50mm
- Technicians Bit set 71pc
- Ratchet Driver Bit Set 31pc
 Hex Keys 1.5, 2, 2.5, 3, 4, 5, 6, 8 & 10mm
- Hex Keys 1/16, 5/64, 3/32, 1/8, 5/32, 3/16, 1/4, 5/16
- Torx Keys T10, T15, T20, T25, T27, T30, T40, T45 & T50
- Pliers Combination, Long Nose, Multigrip & Locking
 Circlip Pliers Set 4pc
 Cutters Diagonal

- Adjustable Wrenches 2pc
 Hammers Ball Pein 16oz & 24oz, Soft/ Hard Head 40mm
- Pin Punch & Chisel Set 10pc
- Pry Bar Set Go-Through 4pc
 Digital Multimeter Pick Set - 4pc
- Tape Measure
- Hacksaw Knife
- Drawer Organiser Trays 6pc
 Sumo Hutch Tool Box 5 Drawer
- Sumo Roller Cabinet 13 Drawe

CONTENTS GUIDE

















> LATEST COLOUR OPTIONS

Head over to the SP Tools website for

WWW.SPTOOLS.COM

*Images are for illustration purposes only, contents may vary

SP50553X PICTURED

SUMO SERIES

SUMO SERIES POWER HUTCH TOOL KIT METRIC & SAE 548 PIECE

18 DRAWER SUMO SERIES POWER HUTCH TOOL BOX & ROLLER CABINET Сомво

1066w x 480d x 1610h (mm)

FEATURES

- Built in surge protected power-board with 4 power outlets and 4 USB ports, ideal for power tools, chargers, etc. Steel pegboard rear wall to organise
- frequently used tools • SP Cliklok on all drawers ensures drawers
- stay closed and secure
- Anti-slip matting in Hutch
 Heavy duty 28 ball bearing drawer slides
- Dual gas strut lid stays
- Robust wall construction
- Full drawer extension capability
- Double powder coating resists scratching • Top drawer load weight (Roll Cab): 80Kg
- Standard drawer load weight: 40Kg
- Bottom drawers load weight: 80Kg

AVAILABLE IN 2 OPTIONS

STANDARD KIT **FOAMED KIT**

Foamed kit version contains additional EVA foam trays to shadow your tools

TAKE A VIRTUAL TOUR **OF THIS KIT**





DIMENSIONS

- 5 Drawer Sumo Series Tool Box 1051w x 471d x 557h (mm) Drawer Dimensions:
- 3x Drawers: 570w x 405d x 54h
- 1x Drawer: 315w x 405d x 54h
- 1x Drawer: 315w x 405d x 112h
- 13 Drawer Sumo Series Roller Cabinet 1066w x 480d x 1069h (mm) Drawer Dimensions:
- 1x Drawer: 935w x 405d x 130h
- 5x Drawers: 570w x 405d x 54h
- 1x Drawer: 570w x 405d x 112h • 1x Drawer: 570w x 405d x 200h
- 3x Drawers: 315w x 405d x 54h
- 1x Drawer: 315w x 405d x 112h
- 1x Drawer: 315w x 405d x 315h









SP50557X PICTURED

KIT INCLUDES QUAD DRIVE. STUBBY QUAD DRIVE, GEAR DRIVE & E-TORX SPANNERS DRAWER LOAD **P**POWER DRAWER LOAD with 4 individually and 4 USB ports.

SUMO SERIES POWER HUTCH TOOL KIT - METRIC & SAE

CONTENTS

1/4"DR SOCKETS & ACCESSORIES

- 12pt 4, 5, 6, 7, 8, 9, 10, 11, 12, 13 & 14mm 12pt 3/16, 7/32, 1/4, 9/32, 5/16, 11/32, 3/8, 7/16 & 1/2"
- Wobble Extension Bars 50 & 150mm

3/8"DR SOCKETS & ACCESSORIES

- 12pt 8, 10, 11, 12, 13, 14, 15, 16, 17, 18 & 19mm 12pt 5/16, 3/8, 7/16, 1/2, 9/16, 5/8, 11/16 & 3/4" 12pt Deep 10, 11, 12, 13, 14, 15, 16, 17, 18 & 19mm 12pt Deep 5/16, 3/8, 7/16, 1/2, 9/16, 5/8, 11/16 & 3/4" Florx E4, E5, E6, E7, E8, E10, E11, E12, E14, E16, E18, E20
- Spark Plug Sockets 5/8 & 13/16"
- 45T Ratchet & Flex Handle
 Wobble Extension Bars 75 & 150mm
 Adaptors 3/8Fx1/4M & 3/8Fx1/2M

1/2"DR SOCKETS & ACCESSORIES

- 12pt 13, 14, 15, 16, 17, 18, 19, 20, 21, 22, 23, 24, 25, 26, 27, 30 & 32mm 12pt 1/2, 9/16, 5/8, 11/16, 3/4, 13/16, 7/8, 15/16, 1, 1-1/16, 1-1/8 & 1-1/4" 4ST Ratchet & Flex Handle

- Wobble Extension Bars 125 & 250mm
- Adaptor 1/2Fx3/8M
 Impact 6pt 10, 11, 12, 13, 14, 15, 17, 18, 19, 21, 22 & 24mm
- Impact 6pt Deep 10, 11, 12, 13, 14, 15, 17, 18, 19, 21, 22 & 24mm
 Impact Inhex 4, 5, 6, 7, 8, 10, 12, 14 & 17mm
 Impact Inhex 3/16, 7/32, 1/4, 5/16, 3/8, 7/16, 1/2 & 9/16"

- Impact Torx T25, T27, T30, T40, T45, T50, T55, T60 & T70
 Impact Universal Joint
- Impact Extension Bars 75 & 125mm
- Imapct Adaptor 3/8"F x 1/2"M

SPANNERS

Quad Drive Combination Spanners - 6, 7, 8, 9, 10, 11, 12, 13, 14, 15, 16, 17, 18, 20, 21, 22, 23, 24, 25, 26, 27, 30 & 32mm

- Quad Drive Combination Spanners 1/4, 5/16, 3/8, 7/16, 1/2, 9/16, 5/8, 11/16, 3/4,
- Quad Drive Combination Spanners 1/4, 5/16, 3/8, 7/16, 1/2, 9/16, 5/8, 11/16, 3/4, 13/16, 7/8, 15/16, 1, 1-1/16, 1-1/16*
 Stubby Quad Drive Combination Spanners 8, 10, 11, 12, 13, 14, 15, 16, 17, 18 & 19mm
 Stubby Quad Drive Combination Spanners 5/16, 3/8, 7/16, 1/2, 9/16, 5/8, 11/16 & 3/4"
 Gear Drive ROE Quad Drive 8, 9, 10, 11, 12, 13, 14, 15, 16, 17, 18 & 19mm
 Gear Drive ROE Quad Drive 5/16, 3/8, 7/16, 1/2, 9/16, 5/8, 11/16, 3/4, 13/16, 7/8, 15/16

- E-Torx Spanners E6xE8, E10xE12, E14xE16, E18xE20

- Screwdrivers 3.0x75, 5.5x100, 6.5x38, 6.5x100, 6.5x150 & 8.0x150mm
- Screwdrivers #0x75, #1x75, #2x38, #2x100, #2x150 & #3x150mm
 Screwdrivers T8, T10, T15, T20, T25, T27, T30 & T40
- Precision Screwdrivers 2.0x50, 2.5x50, 3.0x50, #0x50, #00x50 & #000x50mm
- Technicians Bit set 71pc
 Ratchet Driver Bit Set 31pc

- Impact Screwdriver Set 13pc
 Hex Keys 1.5, 2, 2.5, 3, 4, 5, 6, 8 & 10mm
 Hex Keys 1/16, 5/64, 3/32, 1/8, 5/32, 3/16, 1/4, 5/16 & 3/8"


- The Keys T10, 3764, 3752, 316, 3752, 316, 174, 3716 & 376
 Tork Keys T10, T15, T20, T25, T27, T30, T40, T45 & T50
 T-Handle Hex Keys 2, 2.5, 3, 4, 5, 6, 8 & 10mm
 T-Handle Hex Keys 5/64", 3/32", 1/8", 5/32", 3/16", 1/4", 5/16" & 3/8"
 T-Handle Torx Keys T8, T10, T15, T20, T25, T30, T40 & T50
 Hex Keys Stubby 1.5, 2, 2.5, 3, 4, 5, 6, 8 & 10mm
- Hex Keys Stubby 1/16, 5/64, 3/32, 1/8, 5/32, 3/16, 1/4, 5/16 & 3/8"

 Torx Keys Stubby T10, T15, T20, T25, T27, T30, T40, T45 & T50

 Pliers Combination, Long Nose, Multigrip (x3) & Locking
- . Circlip Pliers Set 4pc
- Cutters Diagonal 2pc
 Adjustable Wrenches 3pc
- Hammers Ball Pein 160z & 24oz, Dead Blow, Soft/Hard Head 40mm
- Pin Punch & Chisel Set 10pc
 Pry Bar Set Go-Through 4pc Gasket Scraper Set - 3nc
- Electrical Digital Multimete
 Circuit Tester
- SMD LED Magbase Work Light/Torch
 Screw Extractor Set 5pc
 Thread Files 2pc
- Pick Set 4pc
 Tweezers Set 4pc
- Wire Brush Set 3pc
- Magnetic Pick-up ToolInspection Mirror
- Tape Measure
- Knife
- Drawer Organiser Trays 6pc.
- Sumo Hutch Tool Box 5 Drawer
 Sumo Roller Cabinet 13 Drawer


LATEST COLOUR OPTIONS

CONTENTS GUIDE





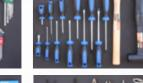






















WWW.SPTOOLS.COM

*Images are for illustration purposes only, contents may vary

Head over to the SP Tools website for LIMITED EDITION colour options.



KIT INCLUDES

METRIC & SAE

OUAD DRIVE. STUBBY OUAD DRIVE, GEAR DRIVE & E-TORX SPANNERS





Built-in power board with 4 ndividually switched power outlets and 4 USB ports.

ANTI-SLIP MATTING

Drawer locking system ensures drawers stay closed and secure

KIT INCLUDES JUMBO QUAD DRIVE ROE **SPANNERS**



577 PIECE

SP50558

SP50558X

SUMO SERIES POWER HUTCH

18 DRAWER SUMO SERIES POWER HUTCH

TOOL BOX & ROLLER CABINET COMBO

STANDARD KIT

FOAMED KIT

1066w x 480d x 1610h (mm)

AVAILABLE IN 2 OPTIONS

TOOL KIT - METRIC & SAE

- Built in surge protected power-board with 4 power outlets and 4 USB ports, ideal for power tools, chargers, etc
- Steel pegboard rear wall to organise frequently used tools
- SP Cliklok on all drawers ensures drawers stay closed and secure
- Anti-slip matting in Hutch
- Heavy duty 28 ball bearing drawer slides
- Dual gas strut lid stays Robust wall construction
- Full drawer extension capability
- Double powder coating resists scratching
- 1x Drawer: 315w x 405d x 54h 1x Drawer: 315w x 405d x 112h 13 Drawer Sumo Series Roller Cabinet 1066w x 480d x 1069h (mm) **Drawer Dimensions:**

• 3x Drawers: 570w x 405d x 54h

5 Drawer Sumo Series Tool Box

1051w x 471d x 557h (mm)

Drawer Dimensions:

LARGE HUTCH

COMPARTMENT Ideal for Power

2X ADJUSTABLE

SHELF SIDE

TOOL CABINETS

EXTRA DEEP BOTTOM

DRAWERS

HEAVY DUTY

CASTORS

2x Swivel &

Lockable

- 1x Drawer: 935w x 405d x 130h
- 5x Drawers: 570w x 405d x 54h
- 1x Drawer: 570w x 405d x 112h
- 1x Drawer: 570w x 405d x 200h
- 3x Drawers: 315w x 405d x 54h • 1x Drawer: 315w x 405d x 112h
- 1x Drawer: 315w x 405d x 315h

Foamed kit version contains additional EVA foam trays to shadow your tools

SP50558X PICTURED

TAKE A VIRTUAL TOUR

OF THIS KIT

SCAN OR CLICK ME

SUMO SERIES POWER HUTCH TOOL KIT - METRIC & SAE

CONTENTS GUIDE

CONTENTS

1/4"DR SOCKETS & ACCESSORIES

- 12pt 4, 5, 6, 7, 8, 9, 10, 11, 12, 13 & 14mm 12pt 3/16, 7/32, 1/4, 9/32, 5/16, 11/32, 3/8, 7/16 & 1/2"
- · 45T Ratchet & Flex Handle
- Wobble Extension Bars 50 & 150mm

3/8"DR SOCKETS & ACCESSORIES

- 12pt 8, 10, 11, 12, 13, 14, 15, 16, 17, 18 & 19mm 12pt 5/16, 3/8, 7/16, 1/2, 9/16, 5/8, 11/16 & 3/4" 12pt Deep 10, 11, 12, 13, 14, 15, 16, 17, 18 & 19mm 12pt Deep 5/16, 3/8, 7/16, 1/2, 9/16, 5/8, 11/16 & 3/4" Florx E4, E5, E6, E7, E8, E10, E11, E12, E14, E16, E18, E20
- Spark Plug Sockets 5/8 & 13/16"
- 45T Ratchet & Flex Handle
 Wobble Extension Bars 75 & 150mm
 Adaptors 3/8Fx1/4M & 3/8Fx1/2M

1/2"DR SOCKETS & ACCESSORIES

- 12pt 13, 14, 15, 16, 17, 18, 19, 20, 21, 22, 23, 24, 25, 26, 27, 30 & 32mm 12pt 1/2, 9/16, 5/8, 11/16, 3/4, 13/16, 7/8, 15/16, 1, 1-1/16, 1-1/8 & 1-1/4" 4ST Ratchet & Flex Handle
- Wobble Extension Bars 125 & 250mm
- Adaptor 1/2Fx3/8M
 Impact 6pt 10, 11, 12, 13, 14, 15, 17, 18, 19, 21, 22 & 24mm
- Impact 6pt Deep 10, 11, 12, 13, 14, 15, 17, 18, 19, 21, 22 & 24mm
 Impact Inhex 4, 5, 6, 7, 8, 10, 12, 14 & 17mm
 Impact Inhex 3/16, 7/32, 1/4, 5/16, 3/8, 7/16, 1/2 & 9/16"
- Impact Torx T25, T27, T30, T40, T45, T50, T55, T60 & T70
 Impact Universal Joint
- Impact Extension Bars 75 & 125mm
- Imapct Adaptor 3/8"F x 1/2"M

SPANNERS

- Quad Drive Combination Spanners 6, 7, 8, 9, 10, 11, 12, 13, 14, 15, 16, 17, 18, 20, 21, 22, 23, 24, 25, 26, 27, 30 & 32mm
- Quad Drive Combination Spanners 1/4, 5/16, 3/8, 7/16, 1/2, 9/16, 5/8, 11/16, 3/4,

- Quad Drive Combination Spanners 1/4, 5/16, 1/2, 9/16, 5/8, 11/16, 3/4, 13/16, 7/8, 15/16, 1, 1-1/16, 1-1/18 & 1-1/14"
 Stubby Quad Drive Combination Spanners 8, 10, 11, 12, 13, 14, 15, 16, 17, 18 & 19mm
 Stubby Quad Drive Combination Spanners 5/16, 3/8, 7/16, 1/2, 9/16, 5/8, 11/16 & 3/4"
 Gear Drive ROE Quad Drive 8, 9, 10, 11, 12, 13, 14, 15, 16, 17, 18 & 19mm
 Gear Drive ROE Quad Drive 5/16, 3/8, 7/16, 1/2, 9/16, 5/8, 11/16, 3/4, 13/16, 7/8, 15/16
- E-Torx Spanners E6xE8, E10xE12, E14xE16, E18xE20

CORDLESS TOOLS

- 12v Mini 3/8"Dr Ratchet Wrench
- 12v 2.0Ah Max Lithium Battery Pack
- 12v Charger
 18v Compact 1/2"Dr Brushless Impact Wrench • 18v 5.0Ah Max Lithium Battery Pack - x2

TOOLS

- Screwdrivers 3.0x75, 5.5x100, 6.5x38, 6.5x100, 6.5x150 & 8.0x150mm
- Screwdrivers #0x75, #1x75, #2x38.
- #2x100, #2x150 & #3x150mm Screwdrivers T8, T10, T15, T20, T25, T27,
- T30 & T40
- Precision Screwdrivers 2.0x50, 2.5x50, 3.0x50, #0x50, #00x50 & #000x50mm
- Technicians Bit set 71pc
 Ratchet Driver Bit Set 31pc

- Impact Screwdriver Set 13pc
 Hex Keys 1.5, 2, 2.5, 3, 4, 5, 6, 8 & 10mm
 Hex Keys 1/16, 5/64, 3/32, 1/8, 5/32, 3/16, 1/4, 5/16 & 3/8"
 Torx Keys T10, T15, T20, T25, T27, T30, T40, T45 & T50
- T-Handle Hex Keys 2, 2.5, 3, 4, 5, 6, 8 &
- 10mm T-Handle Hex Keys 5/64", 3/32", 1/8",
- 5/32", 3/16", 1/4", 5/16" & 3/8" T-Handle Torx Keys T8, T10, T15, T20, T25, T30, T40 & T50
- Hex Keys Stubby 1.5, 2, 2.5, 3, 4, 5, 6, 8
- Hex Kevs Stubby 1/16, 5/64, 3/32, 1/8.
- Torx Keys Stubby T10, J76, 3/32, 1/6, 5/32, 3/16, 1/4, 5/16 & 3/8"
 Torx Keys Stubby T10, T15, T20, T25, T27, T30, T40, T45 & T50

- Pliers Combination, Long Nose, Multigrip (x3) & Locking
 Circlip Pliers Set - 4pc
 Cutters - Diagonal - 2pc

- Adjustable Wrenches 3pc
- Hammers Ball Pein 16oz & 24oz, Dead Blow, Soft/Hard Head 40mm
- Pin Punch & Chisel Set 10pc
- Pry Bar Set Go-Through 4pc
 Gasket Scraper Set 3pc
- Electrical Digital Multimeter
 Circuit Tester
 SMD LED Magbase Work Light/Torch
- · Screw Extractor Set 5pc
- Thread Files 2pc Drill Bit Set HSS -25pc
- Pick Set 4pc
 Tweezers Set 4pc
 Wire Brush Set 3pc
- Magnetic Pick-up Tool
 Inspection Mirror
- Tape Measure
- HacksawKnife
- Drawer Organiser Travs 6pc
- Sumo Hutch Tool Box 5 Drawer
 Sumo Roller Cabinet 13 Drawer
- Side Tool Cabinets Adjustable Shelf x2

• Top drawer load weight (Roll Cab): 80Kg Standard drawer load weight: 40Kg Bottom drawers load weight: 80Kg

Head over to the SP Tools website for LIMITED EDITION colour options. > LATEST COLOUR OPTIONS

WWW.SPTOOLS.COM

*Images are for illustration purposes only, contents may vary

CONTENTS GUIDE

*.......

>SUMO SERIES

STAINLESS STEEL **WORK TOP**

DEEP TOP DRAWER

SPANNERS

Spanners and sockets housed in EVA foam organiser travs

POWER

WORKSHOP

Built-in power board with 4 individually witched power outlets

DRAWER LOAD

HEAVY DUTY FULL EXTENSION DRAWERS

HEAVY DUTY CASTORS 2x Swivel & Lockable

HEAVY DUTY DRAWER SLIDES

ADJUSTABLE SHELF 3 Positions



DRAWER LOAD

DEEP INTERNAL

DRAWER









TAKE A VIRTUAL TOUR

OF THIS KIT

SCAN OR CLICK ME

1090

SP50608X PICTURED

SUMO SERIES TOOL KIT - METRIC & SAE

SUMO SERIES ROLLER CABINET TOOL KIT METRIC & SAE 218 PIECE

9 DRAWER CUSTOM SERIES ROLLER CABINET 1070w x 480D x 1090н (mm)

FEATURES

- Stainless steel work top
- Heavy duty 28 ball bearing drawer slides
- Internal locking system
 SP Cliklok drawer locking system ensures drawers stay closed and secure
- Heavy duty wheels
- Double powder coating resists scratching
- Top drawer load weight: 80Kg
- Standard drawer load weight: 40Kg
- Bottom drawer load weight: 80Kg

DRAWER DIMENSIONS

- 1x Drawer: 937w x 405d x 130h
- 3x Drawers: 570w x 405d x 54h
- 3x Drawers: 570w x 405d x 83h 1x Drawer: 570w x 405d x 170h
- 1x Cupboard: 337w x 470d x 608h Includes one adjustable shelf

AVAILABLE IN 2 OPTIONS

SP Tools patented QUAD DRIVE open end offers 4

times the gripping power

by wrapping around the

fastener and maximising the contact on the flat sides of the fastener head.

not the points

of a standard ROE spanner

STANDARD KIT

PATENTED

FOAMED KIT

Foamed kit version contains additional EVA foam trays to shadow your tools

OUAD DRIVE SPANNERS

FLAT DRIVE RING END

SP Tools RING END spanners

feature flat drive ring ends, making them the perfect spanner for getting to and

loosening those tricky,

hard to reach, often worn

fasteners by increasing the

contact area with the nut or

CONTENTS

- 1/4"DR SOCKETS & ACCESSORIES

 12pt 4, 5, 6, 7, 8, 9, 10, 11, 12, 13 & 14mm

 12pt 3/16, 7/32, 1/4, 9/32, 5/16, 11/32, 3/8, 7/16 & 1/2"
- Wobble Extension Bars 50 & 150mm

3/8"DR SOCKETS & ACCESSORIES

- 12pt 8, 10, 11, 12, 13, 14, 15, 16, 17, 18 & 19mm 12pt 5/16, 3/8, 7/16, 1/2, 9/16, 5/8, 11/16 & 3/4" Spark Plug Sockets 5/8 & 13/16"
- 45T Ratchet & Flex Handle
 Wobble Extension Bars 75 & 150mm
- Adaptors 3/8Fx1/4M & 3/8Fx1/2M

1/2"DR SOCKETS & ACCESSORIES

- 12pt 13, 14, 15, 16, 17, 18, 19, 20, 21, 22, 23, 24, 25, 26, 27,
- 12pt 1/2, 9/16, 5/8, 11/16, 3/4, 13/16, 7/8, 15/16, 1, 1-1/16,
- 45T Ratchet & Flex Handle
- Wobble Extension Bars 125 & 250mm Adaptor 1/2Fx3/8M

Quad Drive Combination Spanners - 6, 7, 8, 9, 10, 11, 12, 13,

- 14, 15, 16, 17, 18 & 19mm
- Quad Drive Combination Spanners 9/16, 5/8, 11/16, 3/4, 13/16 & 7/8"

- Screwdrivers 3.0x75, 5.5x100, 6.5x38, 6.5x100, 6.5x150 & 8 0x150mm
- Screwdrivers #0x75, #1x75, #2x38, #2x100, #2x150 &
- #3x150mm Precision Screwdrivers - 2.0x50, 2.5x50, 3.0x50, #0x50, #00x50
- Ratchet Driver Bit Set 31pc
- Hex Keys 1.5, 2, 2.5, 3, 4, 5, 6, 8 & 10mm Hex Keys 1,16, 5/64, 3/32, 1/8, 5/32, 3/16, 1/4, 5/16 & 3/8" Torx Keys T10, T15, T20, T25, T27, T30, T40, T45 & T50
- Pliers Combination, Long Nose, Multigrip & Locking Circlip Pliers Set 4pc

- Cutters Diagonal Adjustable Wrenches 2pc Hammers Ball Pein 16oz & 24oz, Soft/Hard Head 40mm
- Pin Punch & Chisel Set 10pc
- Pick Set 4pc Tape Measure
- Hacksaw

Sumo Series Roller Cabinet - 9 Drawer

greasy conditions

HEAVY DUTY SOCKETS Twin knurling on sockets allows for improved grip, especially useful in oily/

FLAT DRIVE TECHNOLOGY Maximises contact on the flat sides of the bolt or nut, not the points



BUILT-IN SURGE PROTECTED POWER BOARD WITH 4 OUTLETS & 4 USB PORTS



- 4 individually switched outlets
- 4 USB ports (4.5Amps) to ensure fast charging and reliable power for all of your USB compatible devices
- Surge protected to help prevent damage to your devices from any spikes of voltage

➤ LATEST COLOUR OPTIONS

LIMITED EDITION colour options.

WWW.SPTOOLS.COM

CONTENTS GUIDE

*.......

.................

>SUMO SERIES

WORKSHOP

SPANNERS

JUMBO QUAD DRIVE **ROE SPANNERS** UP TO 32mm & 1/1-1/4"

POWER Built-in power board

Spanners and sockets housed in EVA foam with 4 individually organiser trays witched power outlets

STAINLESS STEEL **WORK TOP**

DEEP TOP DRAWER Full Length

• Top drawer load weight: 80Kg Standard drawer load weight: 40Kg . Bottom drawer load weight: 80Kg **DRAWER DIMENSIONS**

1090

480mm

TAKE A VIRTUAL TOUR

OF THIS KIT

SCAN OR CLICK ME

• 1x Drawer: 937w x 405d x 130h

SP50616 STANDARD KIT

CABINET TOOL KIT

METRIC & SAE

• Stainless steel work top

Internal locking system

360 PIECE

FEATURES

SUMO SERIES ROLLER

9 DRAWER CUSTOM SERIES ROLLER

• Heavy duty 28 ball bearing drawer slides

SP Cliklok drawer locking system ensures

Heavy duty wheelsDouble powder coating resists scratching

1070w x 480D x 1090н (mm)

drawers stay closed and secure

• 3x Drawers: 570w x 405d x 54h • 3x Drawers: 570w x 405d x 83h

• 1x Drawer: 570w x 405d x 170h • 1x Cupboard: 337w x 470d x 608h

Includes one adjustable shelf

QUAD DRIVE SPANNERS

SP Tools patented QUAD DRIVE open end offers 4 times the gripping power of a standard ROE spanner by wrapping around the fastener and maximising the contact on the flat sides of the fastener head, not the points



FLAT DRIVE RING END

SP Tools RING END spanners feature flat drive ring ends, making them the perfect spanner for getting to and loosening those tricky, hard to reach, often worn fasteners by increasing the contact area with the nut o bolt head

FLAT DRIVE TECHNOLOGY

Perfectly flat spanner head surfaces allow between the spanner and the bolt or nut, maximising grip and enhancing applied torque



SPANNER HEAD **CONTACT AREA**

> LATEST COLOUR OPTIONS

CONTENTS

1/4"DR SOCKETS & ACCESSORIES

• 12pt - 4, 5, 6, 7, 8, 9, 10, 11, 12, 13 & 14mm

• 12pt - 3/16, 7/32, 1/4, 9/32, 5/16, 11/32, 3/8, 7/16 & 1/2"

SUMO SERIES TOOL KIT - METRIC & SAE

Wobble Extension Bars - 50 & 150mm

3/8"DR SOCKETS & ACCESSORIES

- 12pt 8, 10, 11, 12, 13, 14, 15, 16, 17, 18 & 19mm 12pt 5/16, 3/8, 7/16, 1/2, 9/16, 5/8, 11/16 & 3/4" Spark Plug Sockets 5/8 & 13/16"
- 45T Ratchet & Flex Handle Wobble Extension Bars 75 & 150mm
- Adaptors 3/8Fx1/4M & 3/8Fx1/2M

1/2"DR SOCKETS & ACCESSORIES

- 12pt 13, 14, 15, 16, 17, 18, 19, 20, 21, 22, 23, 24, 25, 26, 27, 30 &
- 12pt 1/2, 9/16, 5/8, 11/16, 3/4, 13/16, 7/8, 15/16, 1, 1-1/16, 1-1/8
- 45T Ratchet & Flex Handle
- Wobble Extension Bars 125 & 250mm
 Adaptor 1/2Fx3/8M

- Quad Drive Combination Spanners 6, 7, 8, 9, 10, 11, 12, 13, 14, 15,
- 16, 17, 18, 19, 20, 21, 22, 23, 24, 25, 26, 27, 30 & 32mm Quad Drive Combination Spanners 1/4, 5/16, 3/8, 7/16, 1/2, 9/16, 5/8, 11/16, 3/4, 13/16, 7/8, 15/16, 1, 1-1/16, 1-1/8 & 1-1/4"

- Screwdrivers 3.0x75, 5.5x100, 6.5x38, 6.5x100, 6.5x150 &
- 8 0x150mm Screwdrivers - #0x75, #1x75, #2x38, #2x100, #2x150 & #3x150mm
- Precision Screwdrivers 2.0x50, 2.5x50, 3.0x50, #0x50, #00x50 & #000x50mm
- Technicians Bit Set 71pc

- Ratchet Driver Bit Set 31pc
 Impact Screwdriver Set 13pc
 Hex Keys 1.5, 2, 2.5, 3, 4, 5, 6, 8 & 10mm
 Hex Keys 1/16, 5/64, 3/32, 1/8, 5/32, 3/16, 1/4, 5/16 & 3/8"

- Hex Keys 1/16, 5/64, 3/32, 1/8, 5/32, 3/16, 1/4, 5/16 & 3/8" Torx Keys T10, T15, T20, T25, T27, T30, T40, T45 & T50 Hex Keys Stubby 1.5, 2, 2.5, 3, 4, 5, 6, 8 & 10mm Hex Keys Stubby 1/16, 5/64, 3/32, 1/8, 5/32, 3/16, 1/4, 5/16 & 3/8' Torx Keys Stubby T10, T15, T20, T25, T27, T30, T40, T45 & T50 Pliers Combination, Long Nose, Multigrip & Locking

- Circlip Pliers Set 4pc Cutters - Diagonal
 Adjustable Wrenches - 2pc
- Hammers Ball Pein 16oz & 24oz, Soft/Hard Head 40mm
- Electrical Digital Multimete
- Circuit Tester Screw extractor set 5pc
- Pick Set 4pc
- Tweezers Set 4pc Wire Brush Set 3pc Magnetic Pick-up Too
- Inspection Mirror Tape Measure
- Hacksaw
- Sumo Series Roller Cabinet 9 Drawer

BUILT-IN SURGE PROTECTED POWER BOARD WITH 4

OUTLETS & 4 USB PORTS



- 4 individually switched outlets
 4 USB ports (4.5Amps) to ensure fast charging and
- reliable power for all of your USB compatible devices Surge protected to help prevent damage to your devices
- from any spikes of voltage
- Overload protection

Head over to the SP Tools website for LIMITED EDITION colour options.

WWW.SPTOOLS.COM

SP50616 PICTURED

DRAWER LOAD

HEAVY DUTY

FULL EXTENSION

DRAWERS

HEAVY DUTY

CASTORS

2x Swivel & Lockable

HEAVY DUTY

DRAWER SLIDES

DRAWER LOAD

DEEP INTERNAL

DRAWER

ADJUSTABLE SHELF

>SUMO SERIES

WORKSHOP

1090mm

560mm

DRAWER LOAD

ADJUSTABLE SHELF

3 Positions

KIT INCLUDES **QUAD DRIVE & FLARE NUT SPANNERS**

KIT INCLUDES JUMBO QUAD DRIVE **ROE SPANNERS** UP TO 32mm & 1/1-1/4

POWER Built-in power board

switched power outlets

and 4 USB ports.

54/////

HEAVY DUTY

FULL EXTENSION

DRAWERS

HEAVY DUTY

CASTORS

2x Swivel & Lockable

Spanners and sockets housed in EVA foam organiser travs

STAINLESS STEEL **WORK TOP**

DEEP TOP DRAWER

1434mm

SUMO SERIES ROLLER CABINET TOOL KIT - METRIC & SAE

448 PIECE

12 DRAWER SUMO SERIES ROLLER CABINET WITH POWER TOOL CUPBOARD AND **BUILT-IN POWER BOARD** 1434w x 560D x 1074H (mm)

AVAILABLE IN 2 OPTIONS

STANDARD KIT

FOAMED KIT

FEATURES

- Stainless steel work top . Heavy duty 28 ball bearing drawer slides
- Internal locking system SP Cliklok drawer locking system
- ensures drawers stay closed and secure
- Heavy duty wheels
- Double powder coating resists scratching
- Top drawer load weight: 80Kg • Standard drawer load weight: 40Kg
- Bottom drawer load weight: 80Kg

DRAWER DIMENSIONS

- 1x Drawers: 1320w x 499d x 100h • 1x Drawers: 944w x 499d x 105h
- 4x Drawer: 565w x 499d x 60h • 1x Drawer: 565w x 499d x 140h
- 3x Drawers: 310w x 499d x 60h • 2x Drawers: 310w x 499d x 220h
- 1x Cupboard: 335w x 439d x 598h Includes one adjustable shelf

CONTENTS

1/4"DR SOCKETS & ACCESSORIES

- 12pt 4, 5, 6, 7, 8, 9, 10, 11, 12, 13 & 14mm
- 12pt 3/16, 7/32, 1/4, 9/32, 5/16, 11/32, 3/8, 7/16 & 1/2" 6pt Low Profile 4, 5, 6, 7, 8, 9, 10, 11, 12 & 13mm 6pt Low Profile 5/32, 3/16, 7/32, 1/4, 9/32, 5/16, 11/32, 3/8, 7/16, 1/2 & 9/16"
- Torx T10, T15, T20 & T25 Inhex 3, 4, 5 & 6mm, 1/8, 5/32, 3/16, 7/32 & 1/4"
- 45T Ratchet & Flex Handle
- . Low Profile Ratchet
- Wobble Extension Bars 50 & 150mm

3/8"DR SOCKETS & ACCESSORIES

- 12pt 8, 10, 11, 12, 13, 14, 15, 16, 17, 18 & 19mm 12pt 5/16, 3/8, 7/16, 1/2, 9/16, 5/8, 11/16 & 3/4"
- Deep 12pt 5/16, 3/8, 7/16, 1/2, 5/16, 3/8, 11/16 & 3/4"
 Deep 12pt 5/16, 3/8, 7/16, 1/2, 9/16, 5/8, 11/16 & 3/4"
 Torx T27, T30, T40, T45, T50 & T55
- Inhex 6, 7, 8, 9 & 10mm, 3/16, 7/32, 1/4, 5/16 & 3/8" Spark Plug Sockets 5/8 & 13/16"
- 45T Ratchet & Flex Handle
- Wobble Extension Bars 75 & 150mm
 Adaptors 3/8Fx1/4M (x2) & 3/8Fx1/2M

1/2"DR SOCKETS & ACCESSORIES • 12pt - 13, 14, 15, 16, 17, 18, 19, 20, 21, 22, 23, 24, 25, 26, 27, 30 & 32mm

- 12pt 1/2, 9/16, 5/8, 11/16, 3/4, 13/16, 7/8, 15/16, 1, 1-1/16, 1-1/8 & 1-1/4" 45T Ratchet & Flex Handle
- Wobble Extension Bars 125 & 250mm
- Adaptor 1/2Fx3/8M

SPANNERS


- Quad Drive Combination Spanners 6, 7, 8, 9, 10, 11, 12, 13, 14, 15, 16, 17, 18, 19, 20, 21, 22, 23, 24, 25, 26, 27, 30 & 32mm
 Quad Drive Combination Spanners 1/4, 5/16, 3/8, 7/16, 1/2, 9/16, 5/8, 11/16, 3/4,
- 13/16, 7/8, 15/16, 1, 1-1/16, 1-1/8 & 1-1/4" Flare Nut Spanners 10x11, 12x13, 14x17 & 19x22mm
- Flare Nut Spanners 3/8x7/16, 1/2x9/16, 5/8x11/16 & 3/4x7/8


- Screwdrivers 3.0x75, 5.5x100, 6.5x38, 6.5x100, 6.5x150 & 8.0x150mm
- Screwdrivers #0x75, #1x75, #2x38. #2x100, #2x150 & #3x150m
- Precision Screwdrivers 2.0x50, 2.5x50, 3.0x50, #0x50, #00x50 & #000x50mm
- Technicians Bit Set 71pc
 Ratchet Driver Bit Set 31pc
- Impact Screwdriver Set 13pc Hex Keys - 1.5, 2, 2.5, 3, 4, 5, 6, 8 & 10mm
 Hex Keys - 1/16, 5/64, 3/32, 1/8, 5/32,
- 3/16, 1/4, 5/16 & 3/8"
- Torx Keys T10, T15, T20, T25, T27, T30, T40, T45 & T50
- Hex Keys Stubby 1.5, 2, 2.5, 3, 4, 5, 6, 8
 & 10mm
- Hex Keys Stubby 1/16, 5/64, 3/32, 1/8,
- 5/32, 3/16, 1/4, 5/16 & 3/8"
 Torx Keys Stubby T10, T15, T20, T25, T27, T30, T40, T45 & T50

- Circlip Pliers Set 4pcCutters Diagonal
- Adjustable Wrenches 2pc
- Hammers Ball Pein 16oz & 24oz, Soft/ Hard Head 40mm
- Pin Punch & Chisel Set 10pc
- Pry Bar Set Go-Through 4pc File Set 5pc
- Electrical Digital Multimeter
- Circuit Tester
 Screw extractor set 5pc
- Pick Set 4pcTweezers Set 4pc
- Wire Brush Set 3pc
- Magnetic Pick-up ToolInspection Mirror
- Tape Measure
- Sumo Series Roller Cabinet 12 Drawer

CONTENTS GUIDE

SUMO SERIES TOOL KIT - METRIC & SAE





















> LATEST COLOUR OPTIONS

Head over to the SP Tools website for LIMITED EDITION colour options.

WWW.SPTOOLS.COM

SP50780X PICTURED

TAKE A VIRTUAL TOUR

OF THIS KIT

SCAN OR CLICK ME

DRAWER LOAD

40

DEEP INTERNAL

HEAVY DUTY

DRAWER SLIDES